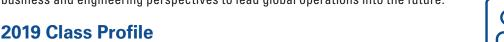
# **2019** Employment Profile



### The Tauber Institute for Global Operations

is a partnership between the University of Michigan College of Engineering and Stephen M. Ross School of Business, and a 30-member Industry Advisory Board. The Tauber Institute was developed to meet industry's need for a new kind of graduate—one who has an exceptional academic background, extensive professional experience, and most importantly, can successfully integrate business and engineering perspectives to lead global operations into the future.



Students in eight different degree programs participate in the Tauber Institute. Through the Tauber Institute, all students complete a rigorous joint business and engineering curriculum and participate in a Tauber Team Project.

**97**%

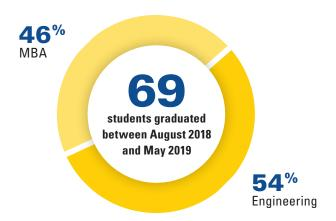


Student placement over the last three years.



**57**%

Accepted positions working for Team Project sponsors and/or Tauber Institute for Global Operations corporate partners.



#### **MBA Job Titles**

Associate Consultant Business Manager Consultant Customer Solutions Manager Industrial Engineering Manager Manager, Strategy and **Business Development** Operation Manager Operations Manager Pathways Operations Manager Principal Program Planner RA/QA Specialist Rotation Program Manager Senior Advisor, Project/ Program Management Senior Associate Senior Consultant Senior Manager, Logistics

Supply Chain

Strategist

Senior Product Manager

Strategic Business Manager

#### **Engineering Job Titles**

Assistant VP Global Technology and Operations Development Program

Associate Consultant

**Business Analyst** 

Business Analyst Consultant

Business Intelligence Engineer

Consultant Analyst

Electric Vehicle Infrastructure Modeling and Data Researcher

Healthcare Consulting Analyst

Industrial Engineer

 ${\color{red}\textbf{Leadership Program---}} \textbf{Advanced}$ 

Manufacturing Engineer

Manufacturing Engineer—Smart Factory

Manufacturing Quality Engineer

Operations Manager

Project Manager

Senior Consulting Analyst

Software Engineer

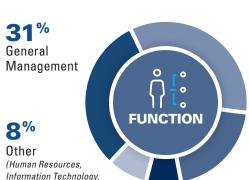
Staff Engineer Supply Chain Analyst

Supply Chain Optimization Specialist

Supply Chain Planner

The following statistics reflect input from 59 of the 69 students.





34%
Operations
Management/
Supply Chain

20% Consulting

**7**% Engineering



Marketing)





## 2019 Tauber Institute Placement Statistics August 2018-May 2019 Graduates

FUNCTION	BASE		SIGNING BONUS			
	Average	Median	Min	Max	%	Median
MBA 26 of 32 reporting						
Consulting	\$157,600	\$158,000	\$150,000	\$165,000	100%	\$25,000
General Management	\$123,583	\$125,000	\$115,000	\$130,000	100%	\$22,000
Operations/Supply Chain Management	\$110,833	\$119,000	\$85,000	\$130,000	33%	\$10,000
Other	\$96,667	\$90,000	\$80,000	\$120,000	33%	\$30,000
<b>50</b> 1						
EGL 22 of 25 reporting						
Consulting	\$76,800	\$82,000	\$60,000	\$90,000	100%	\$5,000
Engineering	\$82,750	\$85,000	\$68,000	\$93,000	50%	\$5,000
General Management	\$100,333	\$96,000	\$75,000	\$130,000	100%	\$10,000
Operations/Supply Chain Management	\$83,413	\$85,000	\$73,000	\$90,500	100%	\$7,500
Other	\$110,000	\$110,000	\$85,000	\$135,000	50%	\$40,000
EGP 11 of 12 reporting						
Consulting	\$86,000	\$86,000	\$82,000	\$90,000	100%	\$6,250
General Management	\$112,333	\$130,000	\$77,000	\$130,000	100%	\$80,000
Operations/Supply Chain Management	\$90,667	\$90,000	\$68,000	\$120,000	50%	\$10,000
oporationo, cappiy onam managoment	Ψ00,007	Ψ00,000	Ψ00,000	Ψ120,000	00 70	Ψ10,000
INDUSTRY	BASE			SIGNING BONUS		
	Average	Median	Min	Max	%	Median
MBA 26 of 32 reporting						
Consulting	\$152,167	\$154,000	\$125,000	\$165,000	100%	\$25,000
Manufacturing	\$120,000	\$125,000	\$92,000	\$125,000	100%	\$22,000
Services	\$112,091	\$120,000	\$80,000	\$130,000	45%	\$30,000
EGL 22 of 25 reporting						
Consulting	\$77,714	\$82,000	\$60,000	\$90,000	100%	\$5,000
Manufacturing	\$87,333	\$85,000	\$80,000	\$96,000	83%	\$5,000
Services	\$92,811	\$88,800	\$68,000	\$135,000	77%	\$20,000
EGP 11 of 12 reporting						
EGP 11 of 12 reporting Consulting	\$86,000	\$86,000	\$82,000	\$90,000	100%	\$6,250
Manufacturing	\$82,200	\$77,000	\$68,000	\$100,000	60%	\$5,000
Services	\$117,500	\$125,000	\$90,000	\$130,000	75%	\$80,000
	•	•	•	•		•

## **List of Employers for the Class of 2019**

